

INTERNATIONAL JOURNAL OF INNOVATIVE RESEARCH IN ELECTRICAL, ELECTRONICS, INSTRUMENTATION AND CONTROL ENGINEERING

# A Survey on Industry Intelligent Power Management System

Sagar Santaji<sup>1</sup>, Vineeta P Gejji<sup>2</sup>, Snehal kangralkar<sup>3</sup>

M.Tech 4<sup>th</sup> Sem, Electronics and Communication, KLS Gogte Institute of Technology, Belagavi, India <sup>1</sup> Associate Professor, Electronics and Communication, KLS Gogte Institute of Technology, Belagavi, India <sup>2</sup> Assistant Professor, Electrical and Electronics, KLS Gogte Institute of Technology, Belagavi, India

Abstract: Currently energy efficiency is a major concern for all companies. This paper presents a system based on Wireless Sensor Networks (WSN), offering a low cost solution for improving energy efficiency in industry. Relevant data is collected by multiple nodes, provided with sensors and located at key points in the industry. This data can then be analyzed to provide information on power consumption and energy utilization. Several Industry in the world faces issues like managing the power which is required for their operations which involves manufacturing, processing, delivering, organizing and utilizing them for the required operations in a efficient way. Using the Relay technique which has its own contribution to power consumption schemes. Relay can be uses as electronic switch. Depending upon the user commands the relay can be operated to on and off mode, which is user dependant. This paper gives a efficient way of implementing the power management system for the Industry using Zigbee which is been manufactured by the XBee. The method implemented involves a developed protocol for a specific industry. Industry main products being connecting valves, couplers, and various mechanical devices which can be deployed in various applications.

Keywords: WSN, Sensors, Industry, Power management, Relay, Zigbee.

### I. INTRODUCTION

the low power utilization is of primary concern. Zigbee is the remote correspondence convention of low power utilization and low information rate [1]. Zigbee conceals a separation to 200 meters with its information rate going from 20Kbps to 250Kbps. Contingent upon the information preparing capacities, Zigbee gadgets are delegated Full Function Devices (FFD) and Reduced Function Devices (RFD). FFD can perform every one of the operations indicated in the IEEE standard, while the RFD performs the constrained rendition of IEEE standard. FFD will dependably be controlled with mains supply as its listening to the channel constantly[1]. Zigbee correspondence module is utilized to send measured territories. The vitality utilization in home zones has

Wireless Sensor Network (WSN) facilitated the observing expanded as more home machines are introduced. Vitality and controlling procedure in numerous fields particularly sparing and renewable vitality sources are considered as in commercial enterprises [1]. WSN picks up its strategies of taking care of home vitality issue [3]. Both significance for the most part due to its ad hoc ability. vitality utilization and era ought to be all the while WSN can be accomplished by numerous remote considered to spare the home vitality cost. This work innovations like Wifi, Bluetooth, Infrared and Zigbee. introduces an apparatus to push industry to exhaustively Zigbee based remote sensor system is most proper where investigate their vitality effectiveness in light of genuine utilization information. The framework is made out of a WSN with hubs that can be conveyed to gauge current, temperature and stickiness, and a programming application that investigates the information to distinguish vitality waste[4]. The framework is totally adaptable so that any number of hubs can be progressively added to the system to give any recently required measures. Vitality Management Systems screen and control the conduct of a hidden framework[6], permitting it to satisfy its essential reason in the meantime adjusting over different limitations counting cost streamlining, framework unwavering quality, and ecological contemplations. Redesigning a solitary machine keeps the framework information of current and voltage to server module and straightforward. There might be constraints to a definitive store it in PC. Installed board is utilized rather than PC to limit conceivable, if there are breaking points on lessen power utilization [2]. In the event of over- accessible gadgets. Moving to various gadgets expands burden/irregularity in force utilization, server module general framework multifaceted nature, yet expands sends a control message to MCU by means of zigbee general framework unwavering quality, as the passing of a module [2]. MCU slices energy to the heap for wellbeing solitary machine can be spread over numerous reason. Creators outline the GUI by utilizing Visual Basic gadgets[10]. On the off chance that the heap can be (VB) to give easy to use environment. In any case, power effortlessly spread over different gadgets, a numerous supply to power checking and controlling segment is machine procedure can have a higher greatest framework definitely not talked about by creators. The present vitality limit. Vitality administration frameworks show guarantee emergency has required critical vitality lessening in all in making critical changes in vitality funds crosswise over numerous areas. A sound hidden model is a basic part for



INTERNATIONAL JOURNAL OF INNOVATIVE RESEARCH IN ELECTRICAL, ELECTRONICS, INSTRUMENTATION AND CONTROL ENGINEERING

an Electric management system, as is confirmation of an imperative part in imparting them. Given the manyoverseeing micro grids, and datacenter administration.

#### II. LITERATURE SURVEY

Industry Scientific and medicinal radio band in which zigbee works and other correspondence conventions likewise work under this ISM band itself. Zigbee is a layered engineering and having IEEE 802.15.4 global standard [1]. It is named as zigbee on the grounds that it can oblige numerous hubs or gadgets extending up to 65,535 and these hubs are bunched together like honey bees and hubs can impart in crisscross way subsequently the name so zigbee[1]. Zigbee layers are partitioned into Physical layer, Medium access control layer, Network layer, application bolster sub layer, and application outline function as appeared in the Figure 1. These layers are consolidated and amassed one over another henceforth it's additionally called as Zigbee convention stack. The lower layer being the physical layer that contributes for the correspondence of physical parameters. Like voltage extents, data as bits, sign level. Both Physical and information join layers are being depicted by the IEEE 802.15.4. Though the layers to be specific system and application layers are been determined by the Zigbee unions.

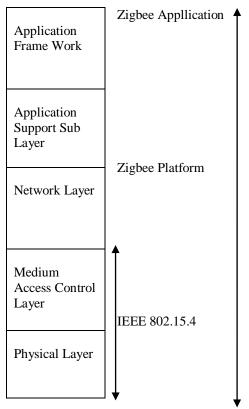


Figure 1. Zigbee Protocol Stack

At the point when the hubs or gadgets are in the out of extent or far from each other then Network layer assumes master mentions the slave ID.

execution in a wide assortment of employments. This sided quality for observing the genuine vitality utilization paper has displayed an essential hypothetical model and of machines to discover out its vitality productivity, the depicted its utilization in building vitality administration, utilization of WSN approaches as an ideal arrangement in vitality view of their adaptability that makes them effectively versatile to any environment [4]. These systems are exceptionally valuable even under great conditions, as illustrated in, where a WSN was executed in the cruel modern environment of the oil sands. WSNs are likewise satisfactory for observing progressively bigger spaces as can be seen in At the point when a correspondence needs to happen between the hubs and in the event that they are discovered of reach then zigbee convention systems administration is been utilized adequately in light of its system layer yet the topology of the convention will stay unaltered. Zigbee remote detecting system and checking framework are the equipment configuration to quantify the voltage and the current of financial burden dispatching framework in the home. The Micro Controller Unit interfacing circuit gathers these information and sends them to the focal PC by utilizing remote system and Zigbee innovation [8].

> The force loads and stacking distinguishing proof of the house are controlled and oversaw by focal PC remotely whenever. In business, we can spare expense of man power by utilizing this framework. The fame of Wireless Sensor Networks (WSN) has expanded essentially as of late. Their adaptability and low implantation costs make them a flawless framework for catching information and interfacing with nature for different applications. Further late research on this theme focuses to its developing pertinence[4]. There are works that go for enhancing the force utilization of the WSNs, for instance: is centered around the vitality proficiency in MAC conventions for WSN in it is being examined the WSNs controlled by encompassing vitality gathering and examines the system coding and its advantages in vitality sparing over WSN.

# III. PROPOSED SYSTEM

Whenever there is problem like load shedding or insufficient power condition we first measure the amount of current and hen see which processes to be given main priority and whichever manufacturing product is near to the end of the production that will be given more priority else that process is given more priority which is more important at that time instant of time. We have a main PC master terminal which has the VB software on it .The PC master terminal is used to monitor the status of all the slaves (Industrial units) which covers the whole area. On VB s/w we are displaying the monitoring window and control panel. The PC master will continuously request for frames from slaves. The data is displayed on VB s/w in a tabular form as well as some graphs. Also we are connecting GSM modem to PC which will send SMS to user using AT commands.

A) Master Unit: Here we are using a master Request and slave response protocol .In this system the Master sends the request to the all the slaves. In the request frame the INTERNATIONAL JOURNAL OF INNOVATIVE RESEARCH IN ELECTRICAL, ELECTRONICS, INSTRUMENTATION AND CONTROL ENGINEERING /ol. 4, Issue 5, May 2016

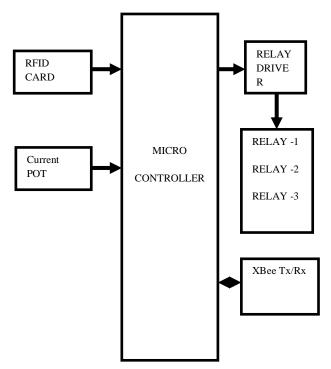


Figure 2. Proposed system for Monitoring System using XBee

The request frame is received by all the slaves which are in range .The slave who are in range receive the incoming frame and store it in its internal RAM memory .Then they check for the slave ID .If the incoming slave ID matches with their own slave ID then they Accept the frame and send the parameter back to the master .If the ID does not match then the slave discards the frame.

Once the frame matches the slave will read the Relay status from serial frame and will turn ON/OFF accordingly. Power administration framework needs to have elements of remotely checking and power taking care of force abnormalities progressively. As described in the above we are making uses of time and process based applications for the power conservation.

b) Slave Unit: Here each slave represents a unit or Sununit of industry. Each unit has a specific JOB and power requirement. The slave1 is connected with a Power monitoring Pot which will give the power availability from MSEB. As soon as the frame is received from master the slave (1/2) will match the slave ID, If it matches the Slave will read the relay status from frame and Turn ON/OFF the relays depending upon the power management. Also the slave will respond to master request in which it will send the currently available power and relay status to master.

# **MASTER**

The master (PC) after receiving the power availability will apply the power management algorithm and accordingly update the relay status. The engineering of the proposed based fulfilling the accompanying useful requirements [5].

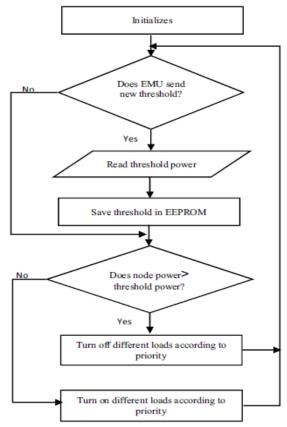


Figure 3. Proposed algorithm

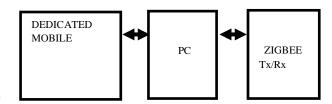


Figure 4.Master and Slave Configuration

Whenever there is problem like load shedding or insufficient power condition we first measure the amount of current and hen see which processes to be given main priority and whichever manufacturing product is near to the end of the production that will be given more priority else that process is given more priority which is more important at that time instant of time. One of the main functions of intelligent power supply system is protection of network from different non normal conditions influence of which may corrupt electrical equipment and consumers and destabilize the working.

In this paper, we outline and actualize a canny framework that can screen and deal with the vitality utilization of structures. The framework performs constant procurement, quick transmission and wise examination of the vitality information. Diverse burdens at the building are observed with the goal that we can control and deal with the building vitality utilization totally [7]. We utilize the Electric management system to lessen the vitality Zigbee based force administration framework is outlined utilization of the shoppers at the crest load hours by as demonstrated as follows. Which is for the most part moving the heap structure crest to off crest periods i.e. lessens crest load request.



INTERNATIONAL JOURNAL OF INNOVATIVE RESEARCH IN ELECTRICAL, ELECTRONICS, INSTRUMENTATION AND CONTROL ENGINEERING
Vol. 4. Issue 5. May 2016

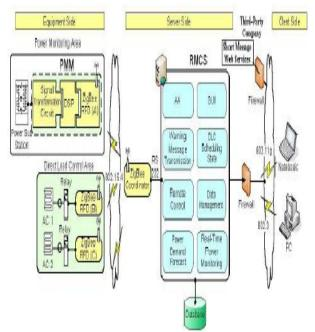


Figure 5. Industry Side View of the System

Compact force observing module ought to be outlined and misused to ensure that the establishment of the force checking focuses is simple and helpful. For whatever [4] length of time that power oddity is distinguished force administration framework ought to has direct load control abilities to empty the relegated power offices. The checking separation of the force administration framework ought to be adaptable to develop the system. The architecture of the proposed system is divided into three parts, equipment, server side, and client side. The equipment side comprises power management system and direct load control areas. Facilities with larger power consumption such as central air conditioners can be turned off or on by the power management system. On the server side remote monitoring and with database is created to contain the major software components of the power management system [4].

In this paper, we outline and actualize a canny framework that can screen and deal with the vitality utilization of structures. The framework performs constant procurement, quick transmission and wise examination of the vitality information. Diverse burdens at the building are observed with the goal that we can control and deal with the building vitality utilization totally [7].

We utilize the EMS to lessen the vitality utilization of the shoppers at the crest load hours by moving the heap structure crest to off crest periods i.e. lessens crest load request. Building vitality checking also, administration frameworks gather and break down ongoing vitality utilization. With ongoing information, the framework can successfully control and deal with the vitality utilization of structures in request to accomplish improved vitality utilization [7]. What's more, the framework can conjecture the vitality utilization patterns of distinctive structures and make a practical estimation of the vitality utilization in light of handling and breaking down the past vitality utilization information.

# IV. CONCLUSION

The above proposed system which plays a vital role in saving the power in the industry. This system being the time and process based system which has major advantage over all the present methods and which makes it more efficient method for implementing in industry. When this system is proposed it's been observed that the power minimization has got more impact, and it also helped in processing the other existing system on the basis of process and time based arrangements. Along with this factors like Standby power of a model can be proposed. Since its power consumed when device is in off mode. This system model will give efficient methodology for all those factors and give a better power management system by making use of Zigbee.

### REFERENCES

- [1] M.Barathi Kannamma, B.Chanthini, D.Manivannan "Controlling and Monitoring Process in Industrial Automation using Zigbee".
- [2] N. Javaid, A. Sharif, A. Mahmood, S. Ahmed#, U. Qasim‡, Z. A. Khan "Monitoring and Controlling Power using Zigbee Communications".
- [3] Jinsoo Han, Chang-Sic Choi, Wan-Ki Park, Ilwoo Lee, and Sang-Ha Kim "Smart Home Energy Management System Including Renewable Energy Based on ZigBee and PLC".
- [4] Roberto Zangróniz Cantabrana and Andrés García Higuera, Jesús Blanco Rodríguez de "Low-Cost Wireless System for Measuring Energy Efficiency in Industry".
- [5] Jui-Yu Cheng and Min-Hsiung Hung Jen-Wei Chang "A ZigBee-Based Power Monitoring System with Direct Load Control Capabilities".
- [6] Gerald P. Duggan, Peter M. Young "A Resource Allocation Model for Energy Management Systems".
- [7] Mohammed Abo-Zahhad, Sabah M. Ahmed, Mohammed Farrag, Mohammed F. A. Ahmed and Abdelhay Ali "Design and Implementation of Building Energy Monitoring and Management System based on Wireless Sensor Networks".
- [8] Ching-Lung Lin Yuan-Chuen Hwang Hsueh-Hsien Chang Ching-Feng Lin "Power Measurement with Economic Management by Using ZigBee RF Technology".